
# Status of Brown Marmorated Stink Bug in the Great Lakes Region

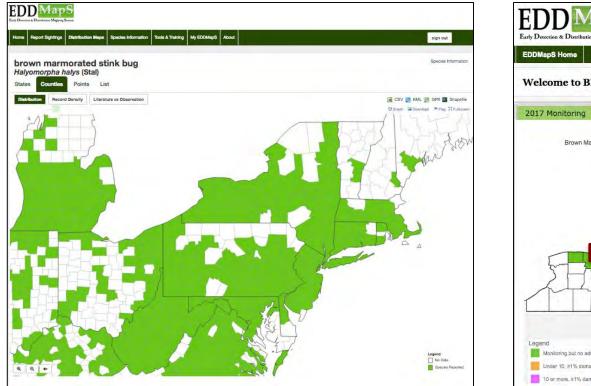
Art Agnello - Cornell University Larry Gut — Michigan State University Bill Hutchison — University of Minnesota Celeste Welty — Ohio State University

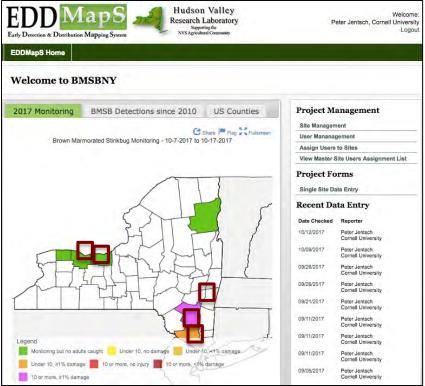




This material is based upon work that is supported by the National Institute of Food and Agriculture, U.S. Department of Agriculture, Specialty Crop Research Initiative under award number 2016-51181-25409.

### Brown Marmorated Stink Bug Update for New York – 2017





 Detected in all but 6 of 62 counties
Hot spots occur in mid-southern HV and WNY Lake Ontario



Cornell University

NYSAES - Geneva

Hudson Valley Research Laboratory

#### Golden Delicious Apple With BMSB Feeding Injury, Campbell Hall, NY October - 2012



#### 5 bins: Range from 38 – 57% damage



Cornell University

Hudson Valley Research Laboratory

### 2017 Parasitoid Wasp Survey Trissolcus japonicus, (Hymenoptera: Scelionidae) in NYS.



### Sentinel Egg Emergence

### Native

*Trissolcus euschisti* (6/23) (N=1 Marlboro, Ulster Co. )

*Telenomus podisi* (6/30) (N=3 Marlboro, Ulster Co. )

### Asian Invasive

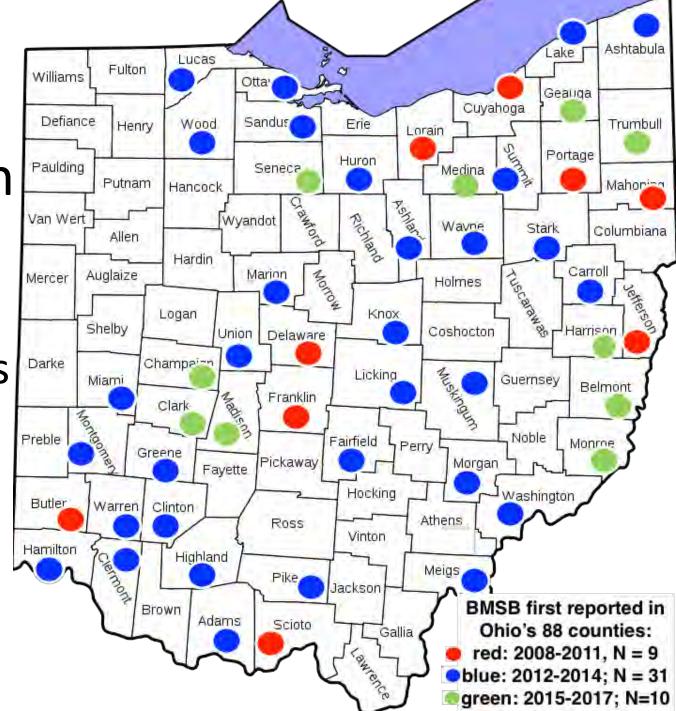
*Trissolcus japonicus* (7/7) Marlboro, Ulster Co. (N=96)



Cornell University

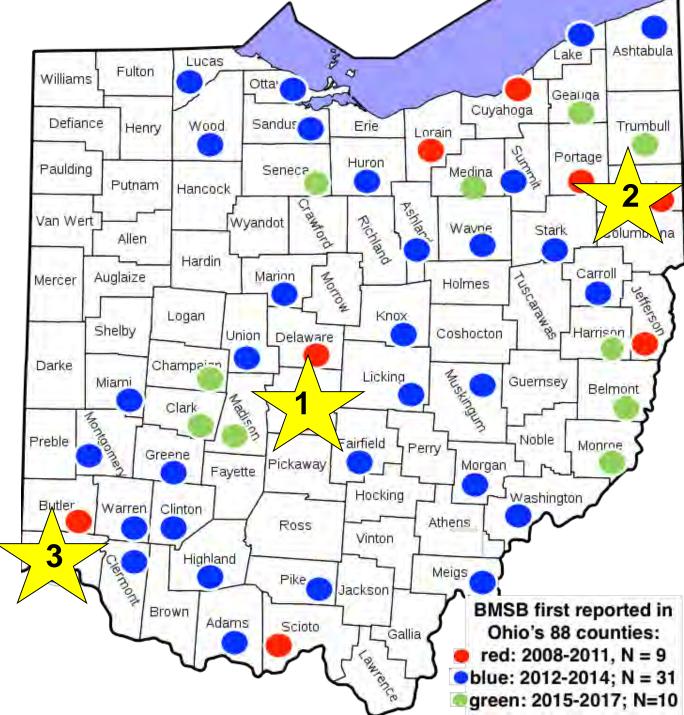
Hudson Valley Research Laboratory

# **BMSB** detection in Ohio: in at least 50 of 88 counties as of 2017





Columbus
Youngstown
Cincinnati



# Ohio crops most affected

- peaches
- apples
- sweet corn
- soybeans
- peppers
- raspberries

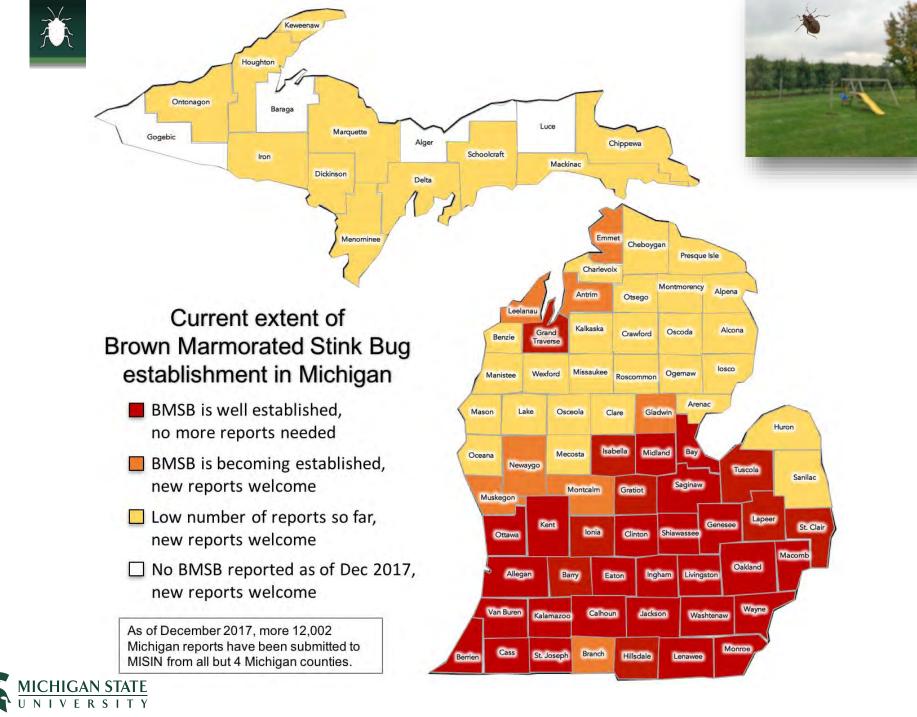
## Commercial damage in Ohio: apples

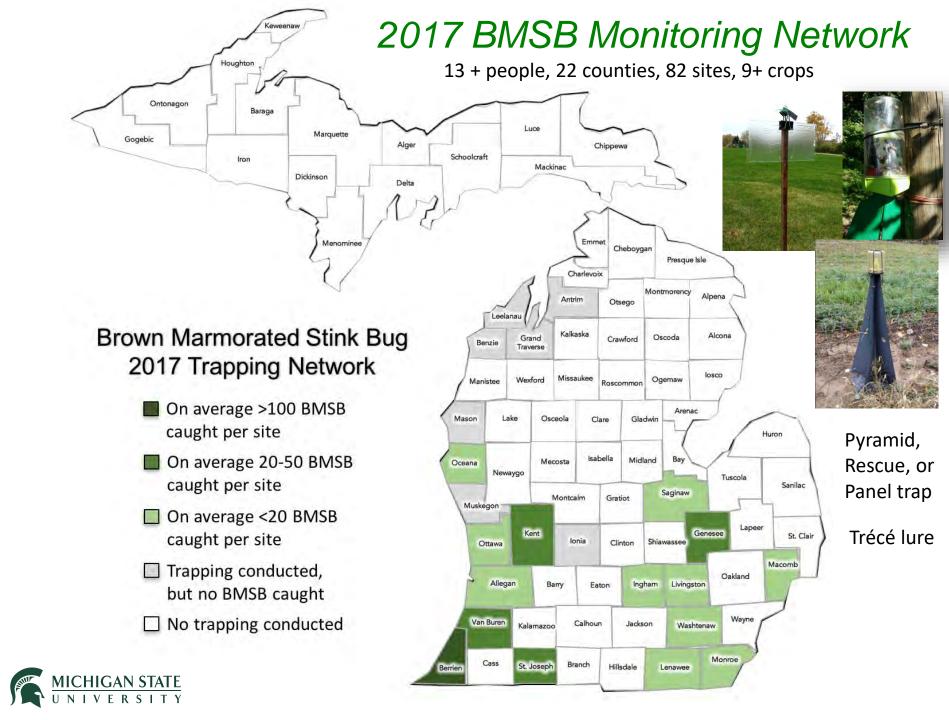
Year	% of apple fruit with stink bug injury at harvest in untreated plots
2010 & earlier	0%
2011	16%
2012	0.2%
2013	48%
2014	1%
2015	19%
2016	8%
2017	0.2%

# Potential natural enemies

Sentinel egg mass studies in Ohio:

- 2013: 358 masses; 15 with parasitoids
- 2014: 176 masses; 8 with parasitoids
- Telenomus podisi most common; Trissolcus euschisti & Trissolcus brochymenae also found
- (thus no different than other States)
- 2017: 544 masses; 264 wasp specimens awaiting i.d.







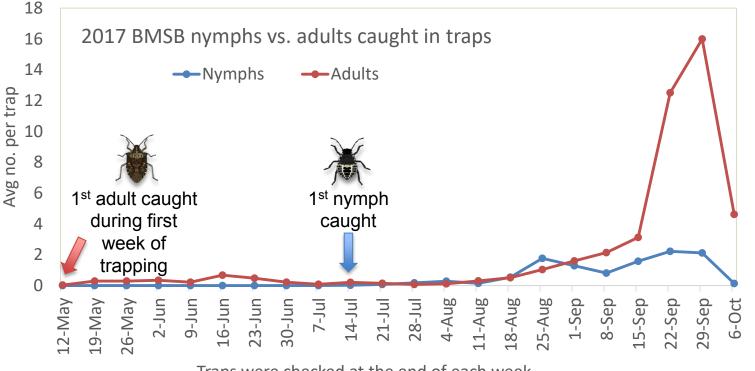
### Seasonal BMSB captures - 2017

- Increasing catch of adults in May and June
- First nymphs appeared in July
- Significant uptick in August 1<sup>st</sup> OW adults
- Total catch of >2,000 BMSB
- Only a few BMSB captured in west central and NW MI



Entomology

 $\frac{\text{MICHIGAN STATE}}{\text{U N I V E R S I T Y}}$ 



Traps were checked at the end of each week



MICHIGAN STATE UNIVERSITY | Entomology

Late-season

# BMSB damage was detected in a number of apple orchards in Southern MI and the Ridge

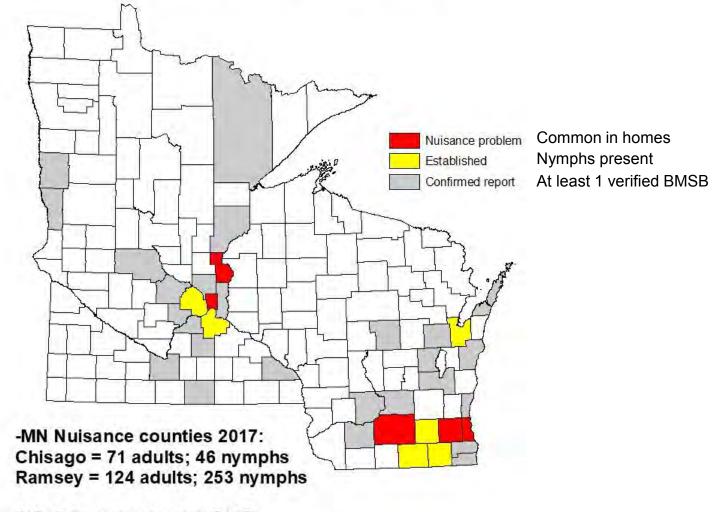
• Early season "exploratory feeding"



### Minnesota and Wisconsin BMSB Distribution

#### BMSB Distribution 2010-2017

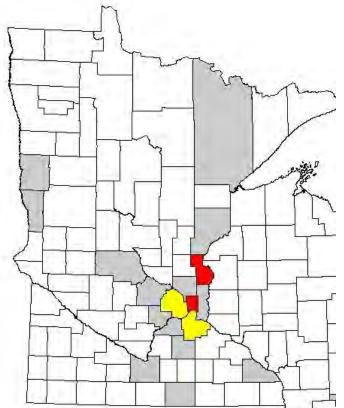
University of Minnesota Minnesota Department of Agriculture Wisconsin Dpartment of Agriculture, Trade & Consumer Protection



-WI Nuisance counties 2017: Dane = 50-100+ BMSB common in homes

### BMSB in Minnesota

- First detection of BMSB in home in Chisago Co in 2017
- Chisago Co. totals are for 2 traps
- Ramsey Co. total are for 10 traps
- Dakota Co. only had 1 trap with 1 adult
- Hennepin Co. no trap catch in 2017 but 32 reports on EddMaps since 2012







### BMSB in Wisconsin

- Specimens have been confirmed by the from 20 counties since 2010
- Established populations in at least five Wisconsin counties.
- Dane and Rock have been generally infested for 2-5 years
- Brown, Jefferson and Waukesha counties were added to the list in 2017.
- Citizen reports indicate the actual distribution is much wider.
- Most reports concentrated near Madison, Waukesha and Green Bay.
- Densities in the Madison area of Dane County are high enough that BMSB can be considered an urban nuisance.

